2018 **BRIERCREST COLLEGE SURVEY RESULTS**

Briercrest regularly uses surveys to help us serve our students better. We combined results from Campus Rankings, the National Survey of Student Engagement, and our 2018 Alumni Survey to get a picture of how well we are equipping our students intellectually, spiritually, and relationally for lives of service.

HOW WE RANK **NATIONALLY**


















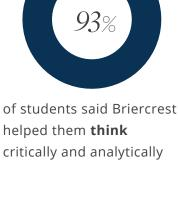


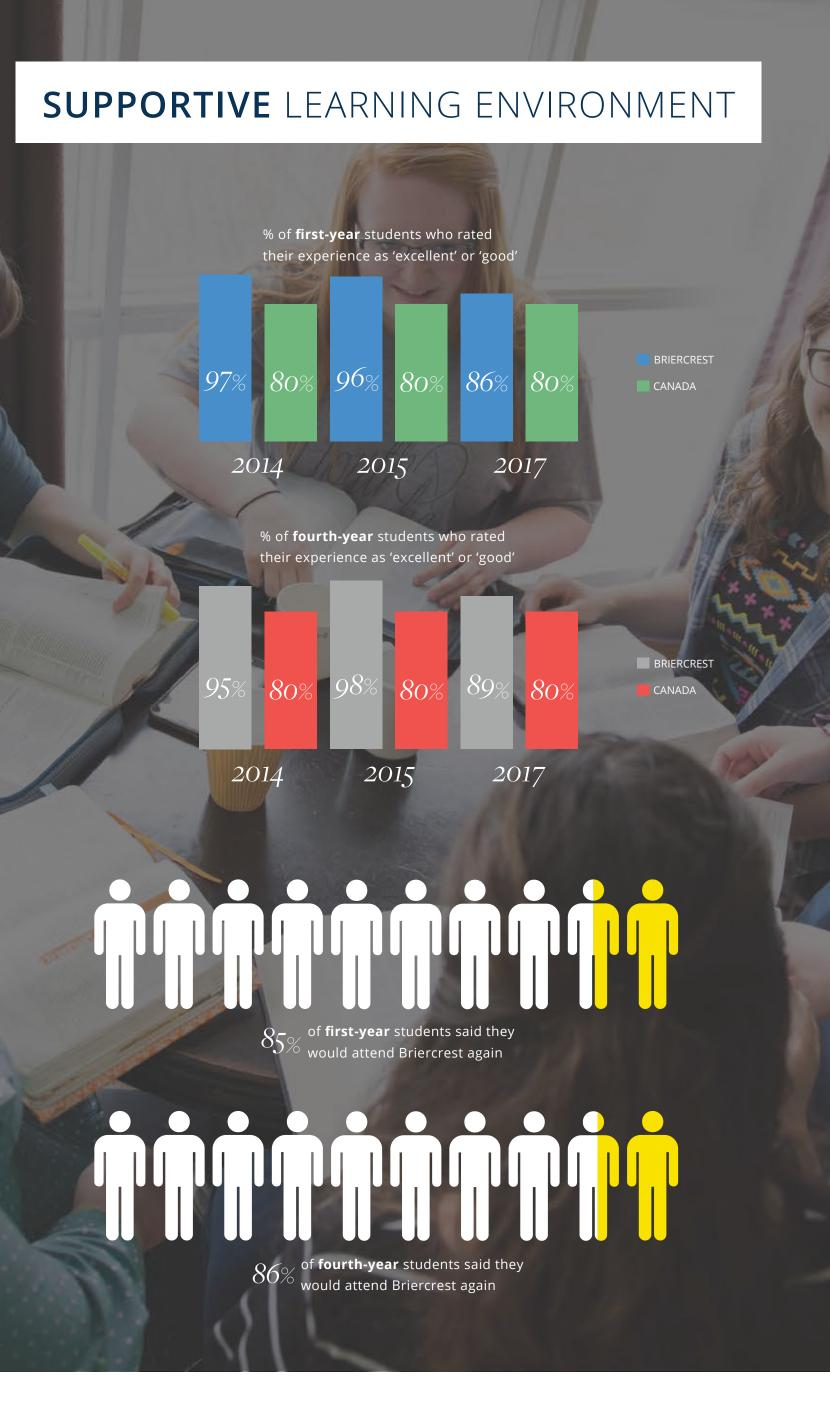


STRONG **ACADEMIC** OUTCOMES









90%

KINGDOM LIFE EMPHASIS

Of those that responded to our 2018 alumni survey...

said that Briercrest contributed to

their spiritual growth and walk

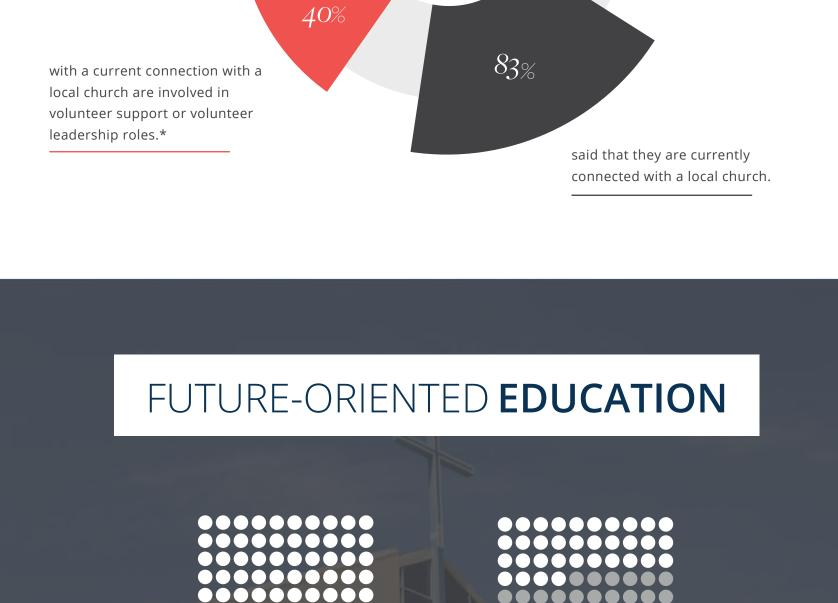
with the Lord.

said that Briercrest had

in the local church.

80%

prepared them for participation



Of currently employed respondents indicated their job satisfaction as "very

education in their current work as "very useful," "useful," or "somewhat useful."

Of total respondants indicated being currently employed.

of graduates remain connected

with other Briercrest alumni

satisfied" or "satisfied."

81%

84%

of graduates remain connected

with Briercrest faculty and staff



Of all respondents indicated their current employment is "very related" or "some-54% what related" to their Briercrest BA program.

40% of students who study at

Briercrest graduate from one of our programs

50% of first-year students

return for a second year

retention rate for secondand third-year students

80%